# Old Malthouse

0

LANGTON MATRAVERS | SWANAGE | DORSET | BH193HB



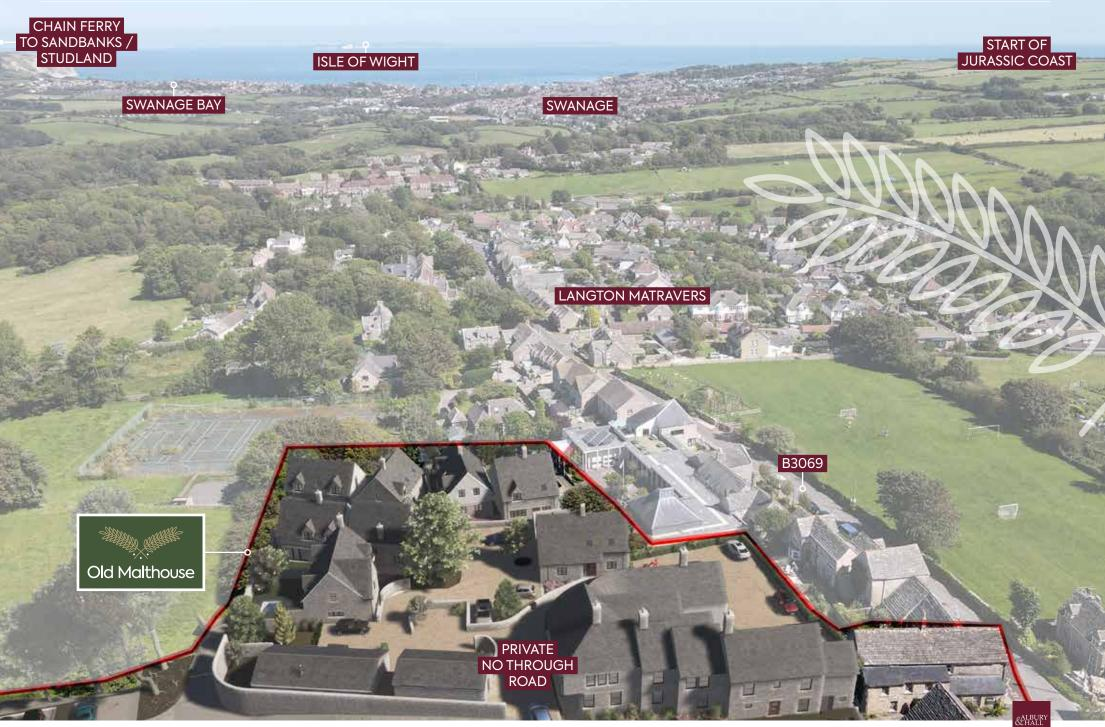


#### Welcome to Langton Matravers.

Langton Matravers is a traditional Purbeck village on Dorset's famous Jurassic Coast, less than two miles from the popular seaside town of Swanage, the principal town of the Purbecks, with its wide range of shops, restaurants, sandy beaches and Heritage Steam Railway.

The village of Langton Matravers sits amidst the South West Coastal Path, a UNESCO heritage site, offering the most magnificent backdrop to the village and providing a natural environment with an abundance of outdoor activities and trails from the doorstep. This long village full of traditionally built Purbeck Stone properties offers traditional village amenities of St George's Church, an excellent Primary School, Village Hall, Scout Hut, Museum, The King's Arms village pub and Putlake Adventure Farm with shop. Purbeck amenities are outstanding with popular junior and secondary schools in the local villages and towns. Doctor Surgeries are located in Swanage, Corfe Castle and Wareham with a Cottage Hospital in Swanage and main Hospitals in Poole, Dorchester and Bournemouth. There are local football, rugby, tennis, bowls and cricket clubs and several golf courses with outstanding terrain and magnificent views.

In regards to outdoor activities, the walking, footpaths and bridle paths in the area are second to none, with the South West Coast Path accessed from the village offering walking for as many miles as you wish, running from Poole Harbour around to Weymouth and beyond to Somerset, Devon and Cornwall'. Swanage Bay and Studland Bay are thriving water sport destinations catering for motorboats, sail boats, jet-skis, kayaks and paddle board. There is an established Dive Centre on Swanage Pier and many pleasure boats travel between Poole Quay and Swanage Pier daily with the Waverley Paddle Steamer also taking annual trips during the month of September.



#### Local attractions.

The local area offers a captivating array of attractions and stunning natural scenery that charms local residents and visitors throughout the seasons, giving enjoyment for all ages throughout the year.

From historic landmarks to vibrant cultural hubs. there's something for everyone to enjoy.

#### Attractions include:

- Agglestone Rock
- Corfe Castle
- Swanage Heritage Steam Railway & Stations
- Wareham (Saxon Walled Town, market every Saturday)
- Protected Nature Reserves (RSPB, NT, etc)
- Durdle Door
- Lulworth Castle and Cove
- Jurassic Coast / SW Coastal Path / UNESCO heritage site
- Swanage Seaside town with vibrant restaurants, boutiques, heritage railway and sandy beach, leading to Durlston Country Park
- Corfe Castle Historic village with medieval castle, traditional tea rooms and pubs and a doctor's surgery
- Kimmeridge Attenborough dinosaur find of 2m long Pliosaur skull
- Kings Arms pub in Langton Matravers
- St George's Primary School in Langton Matravers

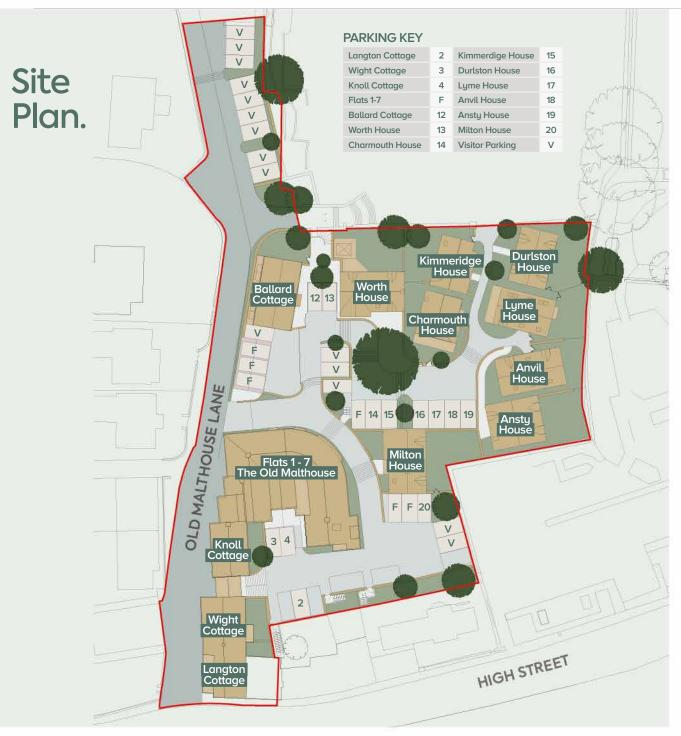


historic Swanage Heritage Steam Railway runs daily trains between Swanage and Norden Halt via Corfe Castle. There are also regular bus routes connecting the local area.

Durdle Door	G	RSPB Arne
Lulworth Cove	Н	Corfe Castle
Lulworth Castle	I	Brownsea Island NT
Tyneham Village	J	Studland Bay NT
Wareham Town	К	Knoll Beach NT
The Blue Pool	L	Swanage Railway Station

F

P St George's Primary School,



## The Old Malthouse.

The Old Malthouse is a historic landmark building, being converted into a selection of traditional, new build properties in the heart of the village of Langton Matravers.

The Old Malthouse, historically 'The Maltings' (a malthouse for local brewing) with its own pub onsite, thereafter becoming the prep school for the village, is now being converted into a selection of converted dwellings blended seamlessly in with new build properties in the traditional style of Purbeck Stone. The development in its entirety comprises a selection of three Cottages, seven new build Apartments/Maisonettes and nine new detached properties will compliment new building with the existing seamlessly.

Traditional Purbeck stone exteriors, stylish country interiors with eco-friendly credentials and specifications will endure the future of these properties. Spacious, light rooms, elegant kitchens and bathrooms, off road allocated parking and enclosed rear gardens will provide comfortable family homes in a sought-after location for both residential and holiday use.

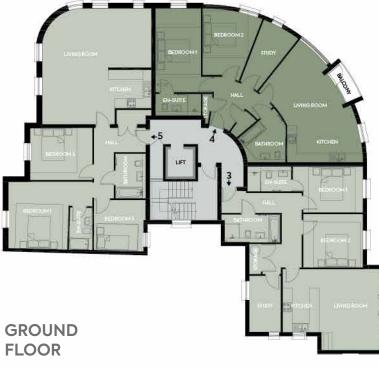


#### The Apartments



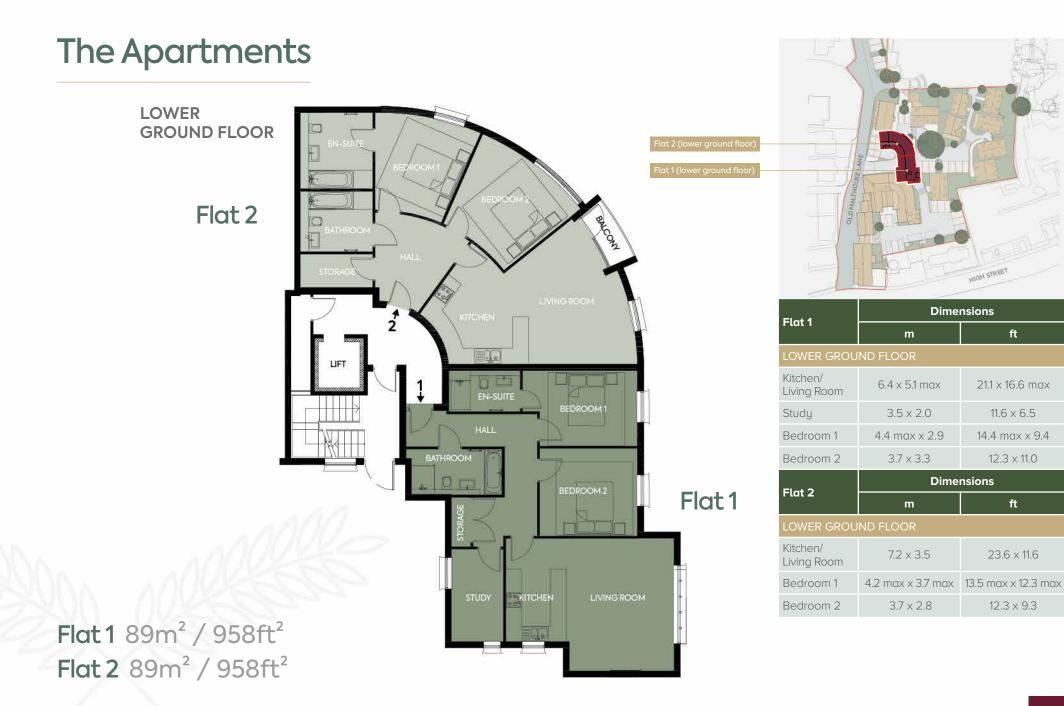


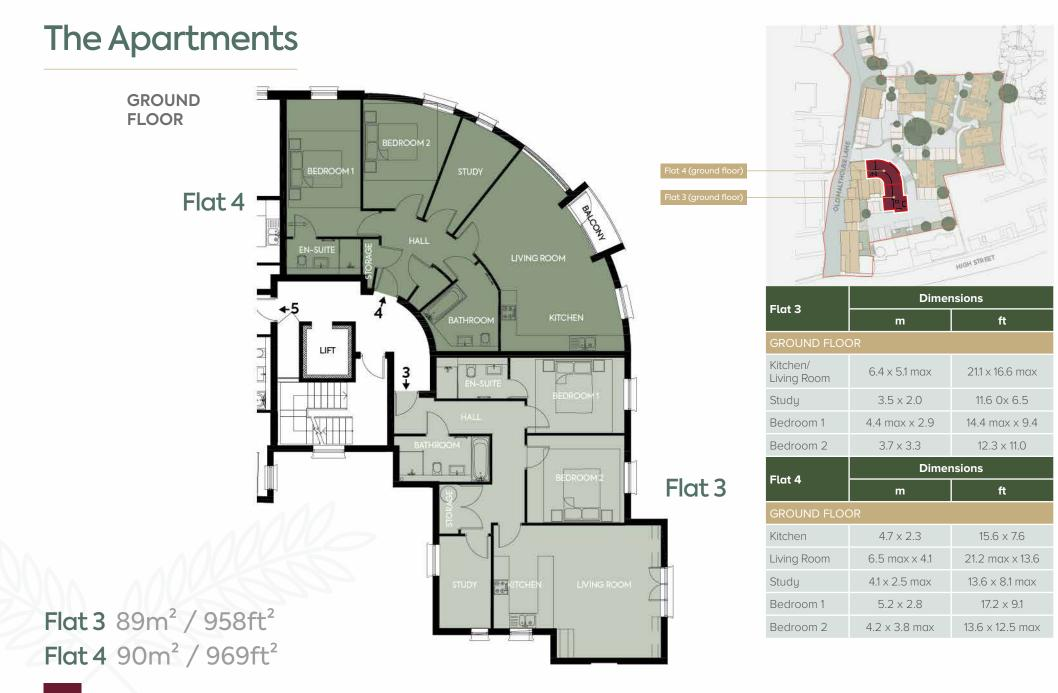






FIRST FLOOR







#### Flat 5 110m<sup>2</sup> / 1,184ft<sup>2</sup>

Flat 5	Dimensions			
רומו ס	m	ft		
GROUND FLOOR				
Kitchen / Living Room	7.2 × 6.8	23.8 × 22.3		
Bedroom 1	5.2 max x 4.1	17.3 max x 13.6		
Bedroom 2	3.9 × 3.3	12.8 × 10.7		
Bedroom 3	3.2 × 3.1	10.6 × 10.2		





### The Apartments

Flat 6 69m<sup>2</sup> / 743ft<sup>2</sup> Flat 7 59m<sup>2</sup> / 635ft<sup>2</sup>





Flat 6	Dimensions			
	m	ft		
FIRST FLOOR				
Kitchen / Living Room	7.2 x 5.0 max	23.7 x 16.6 max		
Bedroom 1	3.3 × 3.2	10.8 × 10.6		
Bedroom 2	3.7 max x 3.3	12.0 max x 10.9		
	Dimensions			
Elat 7	Dimer	ISIOIIS		
Flat 7	m	ft		
<b>Flat 7</b> FIRST FLOOR				
FIRST FLOOR Kitchen /	m	ft		
FIRST FLOOR Kitchen / Living Room	<b>m</b> 5.9 × 4.2	<b>ft</b> 19.4 × 13.6		

FIRST FLOOR

## The Cottages





**FIRST FLOOR** 



Wight Cottage

Langton Cottage

Wight	Dimensions				
Cottage	m	ft			
GROUND FLOOR					
Kitchen	4.3 x 3.0 max	14.3 x 9.7 max			
Living Room	4.5 x 4.4 (bay window 2.3 x 1.7)	14.8 x 14.5 (bay window 7.6 x 5.6)			
FIRST FLOOR					
Bedroom 1	5.9 max x 3.7	19.3 max x 12.2			
Bedroom 2	4.1 × 3.4	13.4 × 11.3			
Bedroom 3	3.4 × 3.3	11.3 × 10.8			
Langton	Dimensions				
Cottage	m	ft			
GROUND FLOC	DR				
Kitchen	4.4 × 1.8	14.3 × 5.9			
Living Room	6.8 × 4.4	22.4 × 14.3			
FIRST FLOOR					
Bedroom 1	4.9 x 4.7 max	15.9 max x 15.3			
Bedroom 2	3.5 x 3.0	11.5 × 9.9			

Old Malthouse | Langton Matravers

## The Cottages

**Knoll Cottage** 102m<sup>2</sup> / 1,098ft<sup>2</sup>



Knoll	Dimensions			
Cottage	m	ft		
GROUND FLOOR				
Kitchen	5.7 x 2.9	18.7 × 9.5		
Living Room	5.7 x 3.4	18.7 × 11.2		
FIRST FLOOR				
Bedroom 1	3.7 x 3.2	12.3 × 10.6		
Bedroom 2	3.7 max x 3.5 max	12.2 max x 11.4 max		
Study	3.7 × 1.9	12.1 × 6.1		



**GROUND FLOOR** 



**FIRST FLOOR** 



[12]

## **Ballard Cottage**

86m<sup>2</sup> / 926ft<sup>2</sup>



Ballard	Dimensions			
Cottage	m	ft		
GROUND FLOOR				
Kitchen / Dining	5.6 × 2.9	18.3 × 9.6		
Living Room	5.6 × 4.4	18.3 × 14.5		
Bedroom 1	4.3 × 4.0	14.1 × 13.1		
Bedroom 2	4.2 × 2.9	13.9 × 9.6		







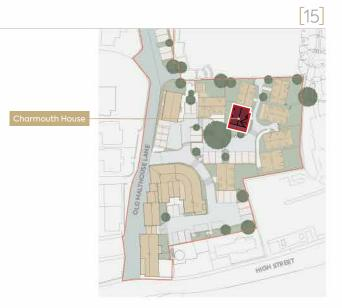






#### Charmouth House 100m<sup>2</sup> / 1,076ft<sup>2</sup>

Charmouth	Dime	nsions	Charmouth	Dimensions	
House	m	ft	House	m	ft
GROUND FLOOR			FIRST FLOOR		
Kitchen	3.9 max x 3.9 max	12.7 max x 12.8 max	Bedroom 1	3.7 x 3.6 max	12.2 x 11.8 max
Living Room / Dining	6.8 × 4.5	22.2 × 14.7	Bedroom 2	5.0 × 2.9	16.3 × 9.7









## Kimmeridge House 101m<sup>2</sup> / 1,087ft<sup>2</sup>

Kimmeridge		nsions	Kimmeridge	Dimensions	
House	m	ft	House	m	ft
GROUND FLOOR			FIRST FLOOR		
Kitchen	3.8 max x 3.5 max	12.4 max x 11.6 max	Bedroom 1	4.7 x 3.1 max	15.3 x 10.3 max
Living Room / Dining	6.1 max x 4.6 max	20.0 max x 15.1 max	Bedroom 2	4.3 × 2.9	14.0 × 9.4
			Study	2.9 × 2.6	9.4 × 8.4





#### Durlston House 111m<sup>2</sup> / 1,195ft<sup>2</sup>

Durlston	Dimer	nsions	Durlston House	Dimensions	
House	m	ft		m	ft
GROUND FLOOR			FIRST FLOOR		
Kitchen / Dining	6.0 x 3.2	19.6 × 10.6	Bedroom 1	3.9 x 3.6	12.7 × 11.9
Living Room	5.9 x 3.6	19.5 x 11.9	Bedroom 2	3.1 × 3.0	10.2 × 9.9
			Study	3.4 × 2.8	11.0 × 9.2





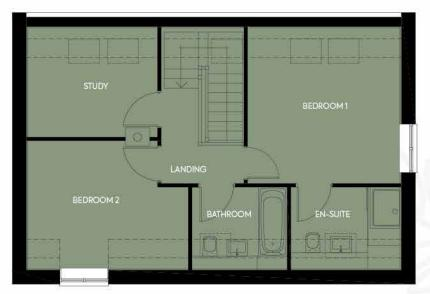




## **Lyme House** 121m<sup>2</sup> / 1,303ft<sup>2</sup>

Lyme House	Dime	nsions	ns Lyme ft House	Dimensions	
House	m	ft		m	ft
GROUND FLOOR			FIRST FLOOR		
Kitchen/Dining	4.9 × 3.8	16.1 × 12.4	Bedroom 1	3.9 × 3.8	12.7 × 12.4
Living Room	6.0 × 4.6	20.0 × 15.0	Bedroom 2	4.0 max x 3.2	13.1 max x 10.4
			Study	3.2 × 2.7	10.6 × 8.9





**FIRST FLOOR** 

**GROUND FLOOR** 

& ALBURY

## **Anvil House** 133m<sup>2</sup> / 1,432ft<sup>2</sup>

Anvil	Dime	nsions	Anvil t House	Dimensions	
House	m	ft		m	ft
GROUND FLOOR			FIRST FLOOR		
Kitchen / Family	6.0 × 3.9	19.7 × 12.7	Bedroom 1	4.7 × 3.9	15.5 x 12.7
Living Room	6.0 × 4.7	19.7 × 15.5	Bedroom 2	3.9 × 3.2	12.7 × 10.7
			Study	3.9 × 2.7	12.7 × 8.7





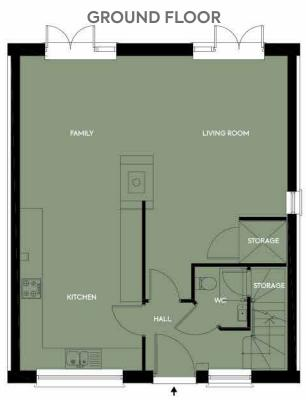
#### **Ansty House**

#### 132m<sup>2</sup> / 1,421ft<sup>2</sup>



Ansty	Dimensions			
House	m	ft		
GROUND FLOOR				
Kitchen / Family	8.8 × 3.4	28.9 × 11.2		
Living Room	6.8 max x 3.9	22.3 max x 12.9		
FIRST FLOOR				
Bedroom 1	5.8 max x 4.1	18.9 max x 13.4		
Bedroom 2	4.5 × 3.3	14.8 × 10.8		
Bedroom 3	4.1 max x 2.9	13.4 max x 9.6		





**FIRST FLOOR** 



## Milton House 132m<sup>2</sup> / 1,421ft<sup>2</sup>

Milton House	Dimensions		Milton	Dimensions	
	m	ft	House	m	ft
GROUND FLOOR			FIRST FLOOR		
Kitchen / Family	6.8 × 4.7	22.5 x 15.5	Bedroom 1	3.7 x 3.6	12.7 × 11.9
Living Room	5.9 x 3.6	19.5 x 11.9	Bedroom 2	4.5 × 3.3	14.9 × 10.6
			Bedroom 3	4.9 max x 2.7	15.9 max x 8.6





BEDROOM 3 LANDING BEDROOM 1 BEDROOM 2 A/C BATHROOM EN-SUITE

**GROUND FLOOR** 

#### **FIRST FLOOR**

#### Old Malthouse | Langton Matravers



## Specification

#### General

- Air source heat pump boilers
- Mechanical Ventilation
- Luxury (LVT) flooring to living and kitchen areas
- Stylish fitted carpet to bedrooms
- Bespoke double glazed timber windows
- 10 year ICW Structural Defects Insurance / Warranty Policy
- Outstanding internal design and finish
- Patio areas to all houses and apartments with landscaped rear gardens
- Electric Panel radiators to apartments
- Lift to all floors Flats
- Superior insulation
- Clad in beautiful honey coloured Purbeck Stone
- Stoves to houses

#### Kitchen

- Kitchen Elegance: designer kitchens with soft close doors and drawers with Blum Hinges. High gloss handless to apartments and Shaker to houses
- Compact worktops and upstands
- Fitted kitchen appliances featuring Bosch Oven and Induction Hob
- Integrated Fridge/Freezer, Dishwasher
- Stainless steel undermount sink and brushed chrome tap

#### Bathrooms

- Porcelanosa Carrara tiles to all bathrooms and shower rooms in apartments and Butan Limestone to houses (by Royal Appointment to HRH Prince of Wales)
- Sanitaryware to include Geberit, Duravit, Kaldewei, Hansgrohe and Vado
- Quality traditional vanity units to all bathrooms, ensuites and WCs
- Heated chrome ladder towel rails
- Thermostatic shower valves
- Glazed shower screens

#### Electrical

- Brushed chrome double sockets to all areas
- Shaver sockets to all bathrooms and en-suites
- LED downlights with dimmers
- Wiring for wifi

#### Finishes

- Modern/traditional skirting and architraves
- Luxury internal doors
- Brushed / Polished chrome ironmongery

#### External

- Outstanding views to Isle of Wight and local areas of outstanding natural beauty
- Beautifully landscaped exterior with lighting to paths



& ALBURY

## **Old Malthouse**

LANGTON MATRAVERS | SWANAGE | DORSET | BH193HB

## & ALBURY HALL

Albury & Hall is an independent family estate agency business covering the South Coast of Dorset, specialising in the sale of Land & New Homes.

alburyandhall.co.uk



For further information please contact 01929 66 00 00 email info@alburyandhall.co.uk or scan the QR



carve-design.co.uk 16177/20