







# WELCOME TO THE SANDS

The Sands is a collection of 4 detached fabulously appointed luxury new homes enjoying panoramic bay views.

Contemporary styling, high specification finish and an inherent attention to detail come as standard. Towering windows frame the views which expand before you, natural materials are tactile and authentic. With considered layouts to maximise the south-east facing views and first and second floor balconies to relax and take it easy.







## SITE PLAN

#### RABLING ROAD



DE MOULHAM ROAD

THROUGH ROAD







## THE SANDS

DE MOULHAM ROAD

### THE DEVELOPMENT

The Sands sits in a prominent position overlooking Swanage Bay. Swanage and Studland are renowned for long sandy beaches and pretty coastline, being at the start of the World Heritage Jurassic coastline.

These generously proportioned, detached houses have been designed to offer contemporary living with elegant open plan kitchen dining spaces. The floor to ceiling sliding doors allow sunlight to bathe the living room and luxuriously appointed master bedroom suite.

This unique development offers you luxurious living with easy access to the beach, local watersports, scenic country walks and the shops, cafés and restaurants nearby.

The lively town centre and seafront of Swanage also offers such diverse attractions as the Mowlem Theatre with its live theatre performances and latest cinema releases to the nostalgia-filled Heritage Railway.







### SUSTAINABLE POSTERITY

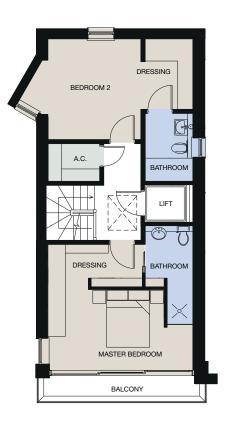
The Sands has been designed around how we live today and for the future with thermal insulation, smart heating systems, renewable energy technologies and electric vehicle charging points.

- Panoramic sea views
- Lift to all floors (optional)
- Glazed balconies to living room
   and master suite
- Bespoke kitchen
- Undercroft parking for 2 cars









## ONE THE SANDS 163.5m² / 1760sqft\*\*

#### **GROUND FLOOR**

Entrance Lobby	3.97m x 1.54m	13'0" x 5'0"
Rear Hall	1.70m x 3.75m	5'5" x 12'3"
Bedroom 3	3.55m x 3.64m	11'6" × 11'9"
Bathroom 3	2.35m x 1.75m	7'7" × 5'7"
Store 1.60m x 1.30m		

#### FIRST FLOOR

Lounge	5.19m x 5.05m*	1/'0" x 16'5
Store	1.30m x 1.60m	4'2" x 5'2"
WC	1.60m x 1.75m	5'2" x 5'7"
Laundry	1.60m x 2.00m	5'2" x 6'5"
Kitchen/Diner	5.19m x 4.45m	17'0" x 14'5
Balcony	5.20m x 1.80m	17'0" × 5'9

#### SECOND FLOOR

Bedroom 2	3.27m x 3.52m	10'7" × 11'5"
Dressing	2.48m x 1.69m	8'1" x 5'5"
Ensuite	2.40m x 1.69m	7'8" × 5'5"
Master Bedroom	5.10m x 4.20m	16'7" x 13'7'
Ensuite	3.50m x 1.69m	11'4" × 5'5"
Balcony	5.20m x 0.90m	17'0" × 2'9"
Store	1.60m x 1.30m	5'2" × 4'2"
Airing Cupboard	1.83m x 1.35m	6'0" x 4'4"

<sup>\*</sup>Into alcove \*\*Total excluding balconies

. .







**GROUND FLOOR** 

**FIRST FLOOR** 

SECOND FLOOR



## THE SANDS

01929 66 00 00 • info@alburyandhall.co.uk





## TWO THE SANDS 163.5<sub>M2</sub> / 1760<sub>SOFT\*\*</sub>

#### **GROUND FLOOR**

 Entrance Lobby
 3.97m x 1.54m
 13'0" x 5'0"

 Rear Hall
 1.70m x 3.75m
 5'5" x 12'3"

 Bedroom 3
 3.55m x 3.64m
 11'6" x 11'9"

 Bathroom 3
 2.35m x 1.75m
 7'7" x 5'7"

 Store 1.60m x 1.30m

#### FIRST FLOOR

Lounge 5.19m x 5.05m\* 17'0" x 16'5" Store 1.30m x 1.60m 4'2" x 5'2" WC 1.60m x 1.75m 5'2" x 5'7" Laundry 1.60m x 2.00m 5'2" x 6'5" Kitchen/Diner 5.19m x 4.45m 17'0" × 14'5" Balcony 5.20m x 1.80m 17'0" x 5'9"

#### SECOND FLOOR

3.27m x 3.52m Bedroom 2 10'7" × 11'5" Dressing 2.48m x 1.69m 8'1" x 5'5" Ensuite 2.40m x 1.69m 7'8" x 5'5" 5.10m x 4.20m 16'7" × 13'7" Master Bedroom Ensuite 3.50m x 1.69m 11'4" x 5'5" 17'0" x 2'9" Balconv 5.20m x 0.90m 5'2" x 4'2" Store 1.60m x 1.30m Airing Cupboard 1.83m x 1.35m 6'0" x 4'4"

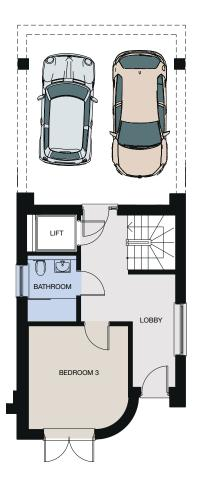
<sup>\*</sup>Into alcove \*\*Total excluding balconies















FIRST FLOOR



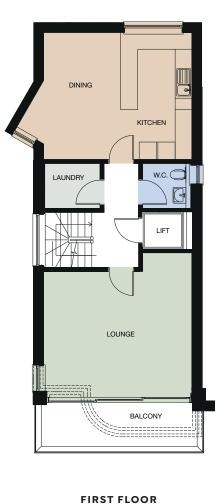
SECOND FLOOR

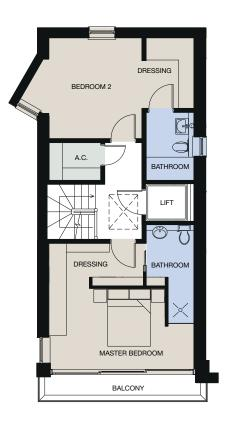












SECOND FLOOR

## THREE THE SANDS

163.5<sub>M2</sub> / 1760<sub>SQFT\*\*</sub>

#### **GROUND FLOOR**

Entrance Lobby	3.97m x 1.54m	13'0" x 5'0"
Rear Hall	1.70m x 3.75m	5'5" × 12'3"
Bedroom 3	3.55m x 3.64m	11′6″ × 11′9″
Bathroom 3	2.35m x 1.75m	7'7" × 5'7"
Store 1.60m x 1.30m		

#### FIRST FLOOR

Lounge	5.19M X 5.05M <sup>*</sup>	1/0 X 165
Store	1.30m x 1.60m	4'2" × 5'2"
WC	1.60m x 1.75m	5'2" × 5'7"
Laundry	1.60m x 2.00m	5'2" × 6'5"
Kitchen/Diner	5.19m x 4.45m	17'0" x 14'5
Balcony	5.20m x 1.80m	17'0" × 5'9"

#### SECOND FLOOR

Bedroom 2	3.27m x 3.52m	10'7" x 11'5"
Dressing	2.48m x 1.69m	8'1" x 5'5"
Ensuite	2.40m x 1.69m	7'8" × 5'5"
Master Bedroom	5.10m x 4.20m	16'7" × 13'7"
Ensuite	3.50m x 1.69m	11'4" × 5'5"
Balcony	5.20m x 0.90m	17'0" × 2'9"
Store	1.60m x 1.30m	5'2" x 4'2"
Airing Cupboard	1.83m x 1.35m	6'0" x 4'4"

<sup>\*</sup>Into alcove \*\*Total excluding balconies











## THE SANDS

01929 66 00 00 • info@alburyandhall.co.uk





## FOUR THE SANDS

163.5<sub>M2</sub> / 1760<sub>SQFT\*\*</sub>

#### **GROUND FLOOR**

 Entrance Lobby
 3.97m x 1.54m
 13'0" x 5'0"

 Rear Hall
 1.70m x 3.75m
 5'5" x 12'3"

 Bedroom 3
 3.55m x 3.64m
 11'6" x 11'9"

 Bathroom 3
 2.35m x 1.75m
 7'7" x 5'7"

 Store 1.60m x 1.30m

#### FIRST FLOOR

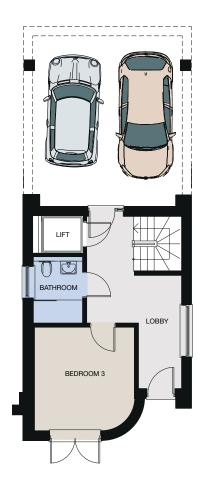
Lounge	5.19m x 5.05m*	17'0" x 16'5"
Store	1.30m x 1.60m	4'2" x 5'2"
WC	1.60m x 1.75m	5'2" × 5'7"
Laundry	1.60m x 2.00m	5'2" x 6'5"
Kitchen/Diner	5.19m x 4.45m	17'0" × 14'5"
Balcony	5.20m x 1.80m	17'0" × 5'9"

#### SECOND FLOOR

Bedroom 2 3.27m x 3.52m 10'7" × 11'5" 2.48m x 1.69m 8'1" x 5'5" Dressing Ensuite 2.40m x 1.69m 7'8" × 5'5" 5.10m x 4.20m 16'7" x 13'7" Master Bedroom Ensuite 3.50m x 1.69m 11'4" x 5'5" 5.20m x 0.90m 17'0" x 2'9" Balcony 5'2" x 4'2" Store 1.60m x 1.30m 6'0" x 4'4" 1.83m x 1.35m Airing Cupboard

<sup>\*</sup>Into alcove \*\*Total excluding balconies









**GROUND FLOOR** 

FIRST FLOOR

SECOND FLOOR













## **SPECIFICATION**

The items within this specification are for guidance only and may be subject to change. Please check with a sales executive for the latest information.

#### **GENERAL**

- Air source heat pump / solar panels
- Tiled flooring to ground and first floor living areas
- Luxury fitted carpet to bedrooms
- Aluminium windows and bi-fold doors
- 10 year ICW Structural Defects Insurance / Warranty Policy
- Outstanding internal design and finish
- Individual gardens incorporating a seating area
- · Underfloor heating throughout
- Water Softeners (optional)
- Platform lift to all floors (optional)
- Second floor master suite including bedroom, wardrobe area and en-suite incorporating shower, bath, we and double sink

#### KITCHEN

- Bespoke designed kitchens
   with soft close doors and drawers.
- Quartz worktops and upstands

#### **BATHROOMS**

- Minoli or Porcelanosa tiles to all bathrooms and shower rooms
- Roper Rhodes, Vitra & Vado sanitaryware
- Quality traditional vanity units to all bathrooms, en-suites and WCs
- Heated chrome ladder towel rails
- Thermostatic shower valves
- Glazed shower screens

#### **FLECTRIC**

- Brushed chrome double sockets to all areas
- Shaver sockets to all bathrooms and en-suites

- · LED downlights
- Mains operated smoke and heat alarms

#### **FINISHES**

- Square edge skirting and architrave
- · Luxury internal doors
- Brushed / Polished chrome ironmongery

#### **EXTERNAL**

- Glazed balcony area to first and second floor
- Individual gardens incorporating a seating area
- Two private undercroft car park spaces
- Provision for electric car charging points



Albury & Hall are a family run, independent estate agents covering all sides of Poole Harbour, as well as having a presence in London's Mayfair Office.

We are specialists in country and coastal properties offering our expertise in Sales, Lettings and Holiday Lettings whether to assist in finding your perfect property or to give advice on investment opportunities, our tailored services are here to assist you in all aspects of residential property.

Each of our local offices are run by experienced professionals whom both work and live locally to their respective branches, offering unrivalled knowledge of the area and with fantastic connections.

Our focus within our teams and as a business, puts service with a personable approach to the forefront of our ethos, frequently sponsoring local events and organisations and with mindfulness to the support and development of the local communities we call home, to preserve our special part of Dorset for generations.



The information within this document is indicative and is intended to act as a guide only as to the finished product. These particulars should not be relied upon as statements of fact or representation and applicants must satisfy themselves by inspection or otherwise as to their correctness. The dimensions given on plans are subject to variation and are not intended to be used for carpet sizes, appliance sizes or items of furniture.



Local Office 24 Station Road, Swanage BH19 1AF

01929 660000

info@alburyandhall.co.uk

New Homes Department 32 Haven Road, Canford Cliffs, BH13 7LP

01202 805555

newhomes@alburyandhall.co.uk



www.alburyandhall.co.uk

SWANAGE • WESTBOURNE • CANFORD CLIFFS • WAREHAM • MAYFAIR